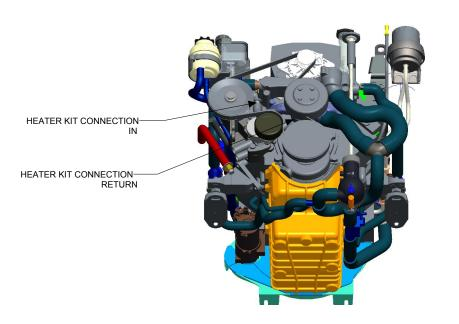
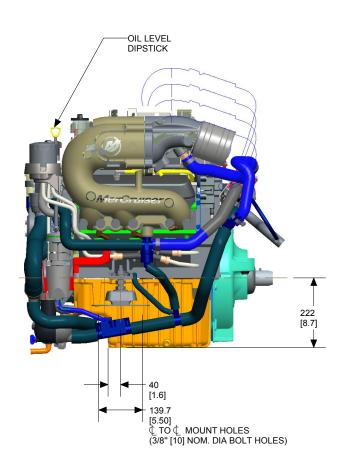
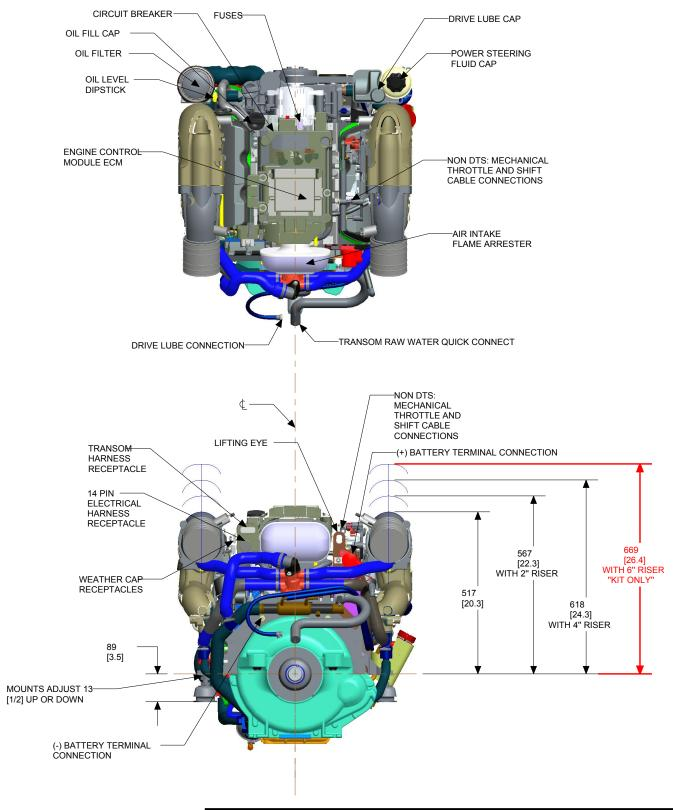


8M4503651	REVISION	UNITS	SCALE	SHEETS	
4.5L EC ALPHA RWC SINGLE POINT DRAIN	В	mm (in)	1:12 25.4 mm = 305 mm 1" = 1'	1 oF2	MERCURY MerCruiser







- NOTES:
 (1) REFER TO THE APPLICATION MANUAL FOR COMPLETE PRODUCT INSTALLATION REQUIREMENTS.
 (2) DIMENSIONS REQUIRE A MINIMUM OF 1/2 in. (13 mm) CLEARANCE FOR MOTOR MOUNT DEFLECTION.
 (3) INNER AND OUTER SURFACES OF TRANSOM MUST BE PARALLEL WITHIN 1/8 in. (3 mm) IN AREA COVERED BY TRANSOM

(4) REFER TO "TRANSOM CUTOUT" IN THE INSTALLATION MANUAL TO FIND THE CRANKSHAFT CENTERLINE VS. BOAT BOTTOM.

8M4503651	REVISION	UNITS	SCALE	SHEETS	
4.5L EC ALPHA RWC	Ь	mm	1:12 25.4 mm = 305 mm	2 2	MERCURY
SINGLE POINT DRAIN	В	(in)	25.4 IIIII - 305 IIIIII 1" = 1'	2 of2	MerCruiser